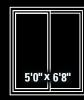


# ENERGY EFFICIENCY

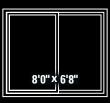


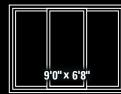
EASE OF OPERATION + OWNERSHIP

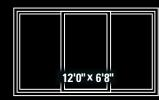
### **STANDARD SIZES**











#### **CUSTOM SIZES**

two panel widths - 36" to 95 ½" three panel widths - 95" to 142 %" max height - 84"

# Side Lites STANDARD SIZES



# CUSTOM SIZES width 1'6" to 4'1"

max height - 84"



# **OPEN & SHUT**

How would you like your door to open as viewed from outside? Two panel left or right panel glides Three panel center panel glides left or right

### **FEATURES**

Foot operated dead bolt provides an extra lock point for secure partial opening.

Fusion-welding at door panel corners transforms four vinyl extrusions into a strong, one-piece door.

Vinyl-Wrapped Threshold/Sill is more thermally efficient.

Safety Glass.

Mortised hook lock with double or triple hook option.



Smooth gliding, solid-steel, zincplated tandem rollers. Iridium coating on exposed parts enhances corrosion resistance.

# INTERNAL MINI BLINDS\*

dust free, kid and pet safe













Standard EnergySMART® SUPREME2 glass features the Intercept® U-shaped steel spacer system and Argon gas fill between panes. Temperature transfer and condensation are reduced. EnergySMART upgrades offer stronger resistance to temperature transfer.

Ask about ENERGY STAR qualified doors.

#### **MULTI-POINT LOCK SECURITY\***

Steel hooks lock at three points.







# Vinyl-Wrapped Threshold/Sill





**HOOK LOCKS** 

# **EXTERIOR PAINT\***

#### 20 YEAR WARRANTY

# AGAINST FADING, PEELING OR BLISTERING

Unique, high-performance exterior coating specially formulated for PVC Crack & impact resistant • Touch-up paint included • Lead time 4-6 weeks • AAMA testing ensures that coating resists strong solvents, heat gain and thermal shock.

‡ Muntin color may be affected by glass coatings, such as Low-E.

# **PERFECT PATIO DOOR**

Our R&D department is vigilant in testing and updating designs and components. The vinyl formulation retains its smooth surface and color. Vinyl does not transfer cold from outside to inside. Your pristine Polaris patio door will be energy efficient and maintenance free for a lifetime.


# TRIPLE PANE PATIO DOOR

The following sizes are available in triple pane: 5', 6', and 9'. No custom sizes offered.

# **FEATURES + BENEFITS**

Vertical door panel extrusions are reinforced with aluminum. Door panels meet with Over and Under Interlock and feature double weather-stripping.

**STAINLESS INTERCEPT SPACER\*** 








# **FOAM FILLED\***

Foam filled vertical main frame adds strength and insulating performance.





#### **PATIO COLORS\***

Vinyl




### Interior Woodgrain Laminate



# **DECORATIVE GLASS\***

Designs

Colonial



Prairie Style



Double Prairie Style



Diamond or brasses


Exterior Laminate\* N/A Dark Oak Interior Laminate



20 Year Warranty against fading, peeling or blistering

view glass 3/8" v-groove, interior surface of glass unit pane

#### **SCREENS OPTIONS**



# **BetterVUE®** Screen Mesh

- Better Insect Screen
- 10% Better Insect Protection
- 20% Better Airflow
- 20% Clearer View

Internal Muntin Styles



Smooth Contour



Antique Brass



Satin Nickel



Slimline Brass



View



Floral View



**Bronze** 

Elongated Floral View



Coal

Black

Arch View

Proven and Reliable • Strong, extruded aluminum frame in white, tan or brown • Glides on 1 1/4" steel rollers Half screen Standard • Also available in Pet Screen\* Aluminum Screen Mesh\*

# HANDLE SETS Exterior Key Lock



Satin Nickel\*



Antique Brass\*



Black\*

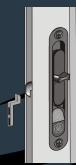








#### **SCREEN HANDLE**



1580 **Heaviest Extrusion** with Mortised Lock Standard





 Less Airflow than BetterVue Screens

More Glass Options

**Polished** 

Brass\*

**Bronze or Gray tint** Krypton fill further resists temperature transfer Glass Breakage Warranty

Bronze\*









